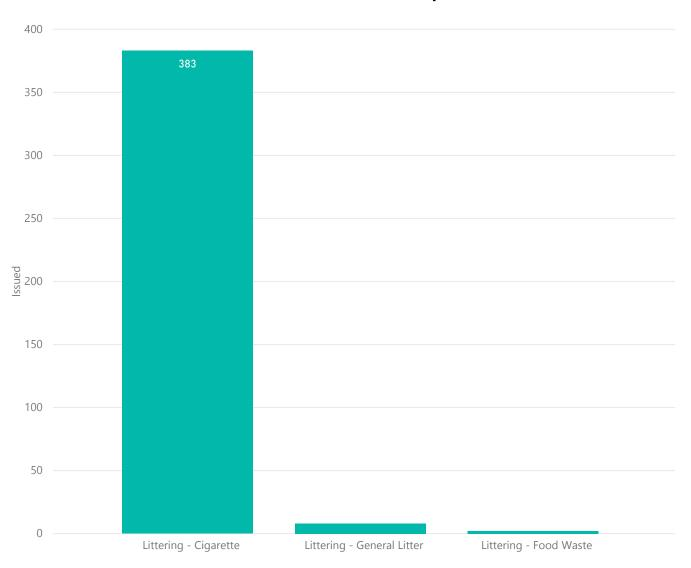
#### 3GS Report for Bridgend County Borough Council 2019

Data Taken Between 26 Apr 2019 01:33 PM - 30 Sep 2019 02:57 PM

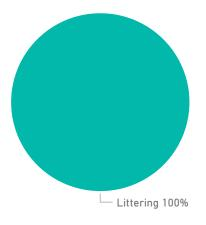




# Information Relating to FPNs Issued from April - September 2019

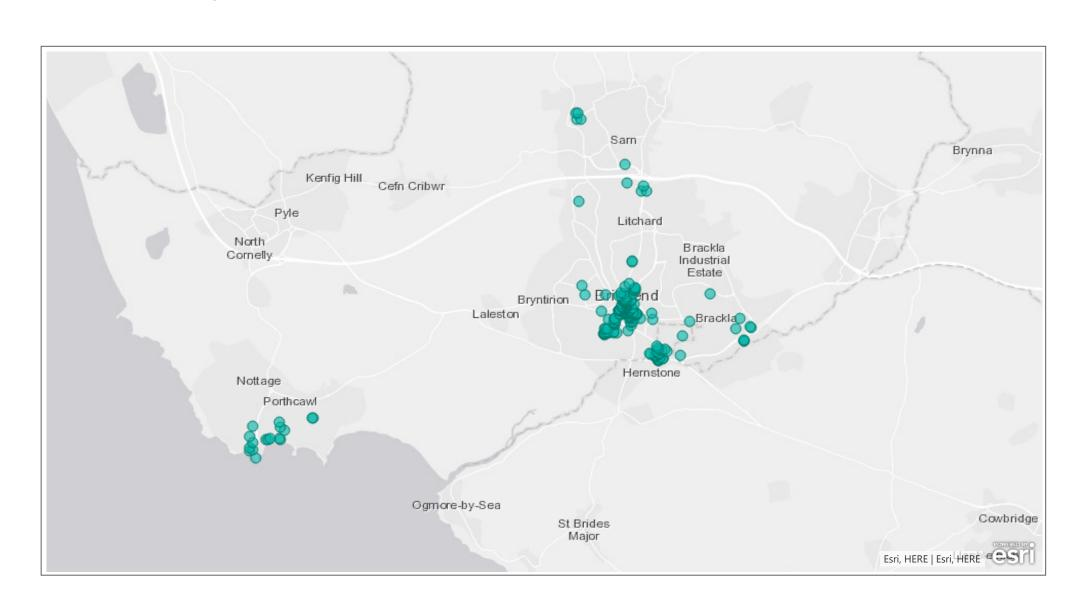


FPN	No. of Issued	% of Issued
Littering - Cigarette	383	97.46%
Littering - Food Waste	2	0.51%
Littering - General Litter	8	2.04%
Total	393	100.00%



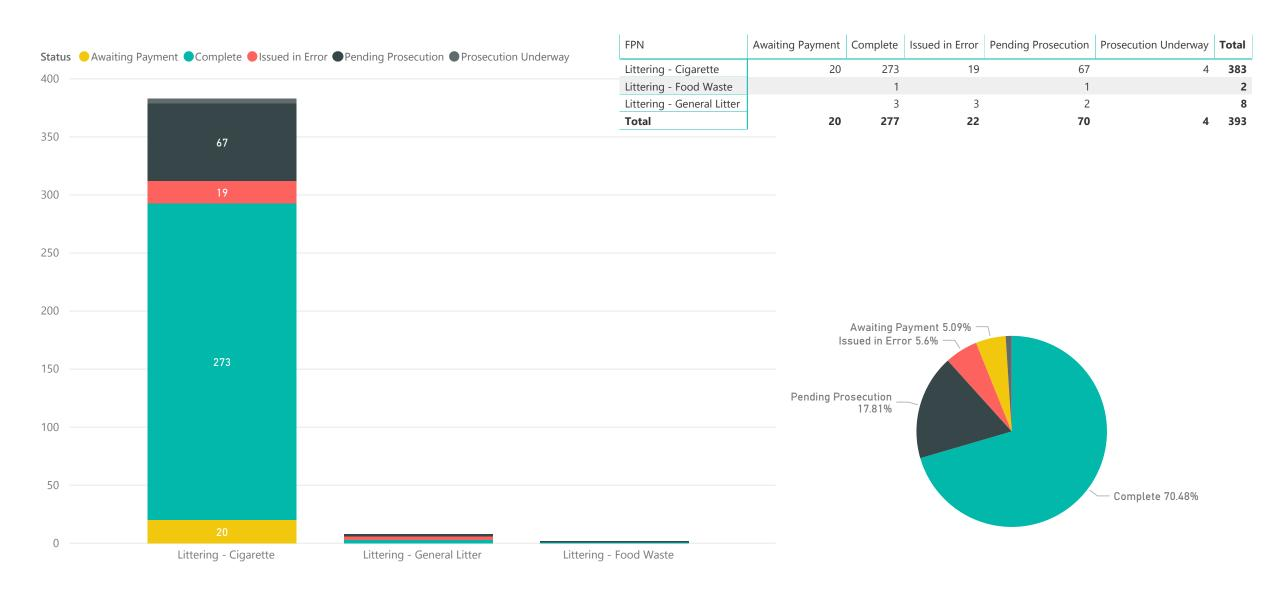


### Information Relating to Locations of FPNs Issued from April - September 2019



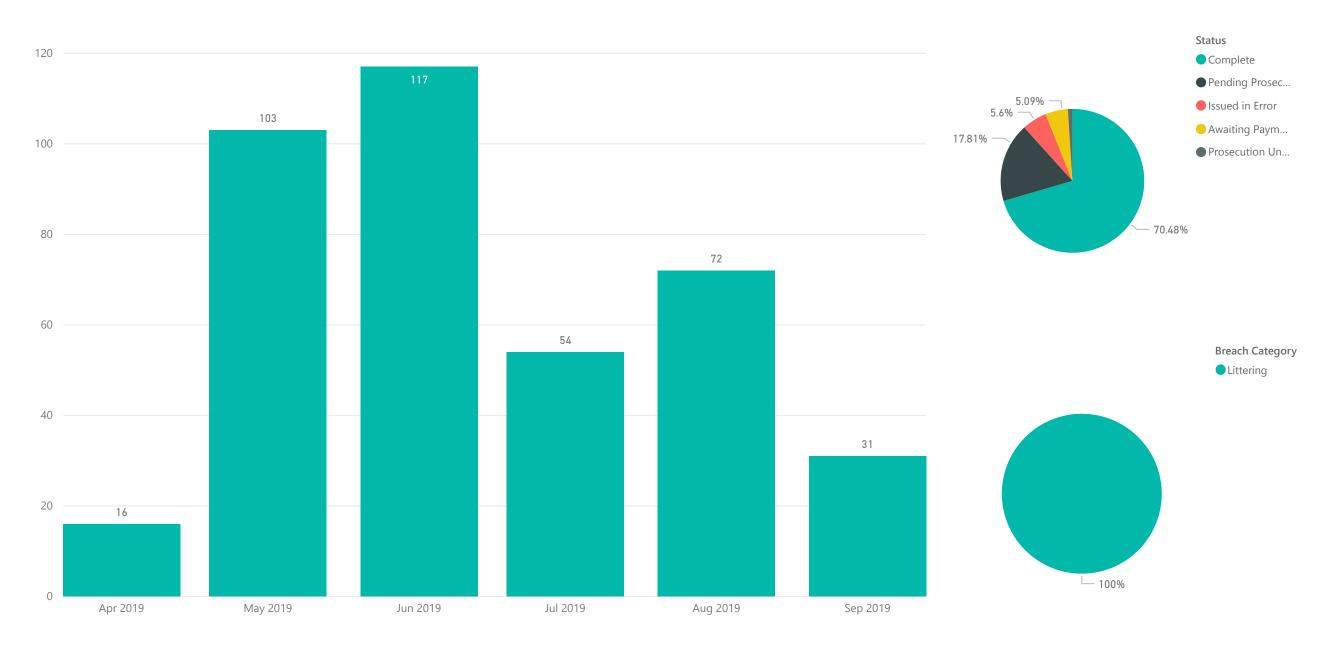


# Information Relating to the Status of FPNs Issued from April - September 2019





### Information Relating to FPNs Issued from April - September 2019





### Information Relating to FPNs Paid from April - September 2019

FPN	FPNs Issued	FPNs Paid	Repayment Rate
Littering - Cigarette	371	253	68.19%
Littering - Food Waste	371	1	0.27%
Littering - General Litter	371	3	0.81%
Total	371	257	69.27%

69.27%

Repayment Rate

\*Average payment rates (This is the % of payments received in the current month compared to the number of notices issued in the current month)

FPN Look Up	FPNs Paid	Amount Paid	Total Amount Paid
Littering - Cigarette	253	100	25300
Littering - Food Waste	1	100	100
Littering - General Litter	3	100	300
Total	257		25700



### Information Relating to FPNs Paid from April - September 2019

Month	FPNs Issued	FPNs Paid	Repayment Rate
April 2019	15	13	86.67%
May 2019	96	81	84.38%
June 2019	112	81	72.32%
July 2019	51	40	78.43%
August 2019	70	42	60.00%
September 2019	27		
Total	371	257	69.27%

Month	FPNs Paid	Amount Paid	Amount Paid
April 2019	13	1300	1300
May 2019	81	8100	8100
June 2019	81	8100	8100
July 2019	40	4000	4000
August 2019	42	4200	4200
Total	257	25700	25700

69.27%

Year to Date Repayment Rate

\*Average payment rates (This is the % of payments received in the current financial year compared to the number of notices issued in the current financial year)



### Information Relating to FPNs Issued & Paid from April - September 2019

